Club The PIXL Cl

The PiXL Club The PiXL Club The PiXL Club The Getuready. I OFTA-Revel the PiXL Club Th

he PiXL Club The PiXL Club The

INCLOUD THE PIXECIUD THE PIXECI

ne PiXL Club The PiXL Club The

he PiXL Club The PiXL Club T**© Copyright The PiXL=Club:Ltd, 2016** lub The PiXI

All opinions and contributions are those of the authors. The contents of this resource are not connected with nor endorsed by any other company, organisation or institution.

The PiXL Club Ltd. Company number 07321607

This resource is strictly for the use of member schools for as long as they remain members of The PiXL Club. It may not be copied, sold nor transferred to a third party or used by the school after membership ceases. Until such time it may be freely used within the member school.

www.pixl.org.uk

The PiXL Club Ltd, Company number 07321607

Club The PiXL Cl



# So you are considering A Level Physics?

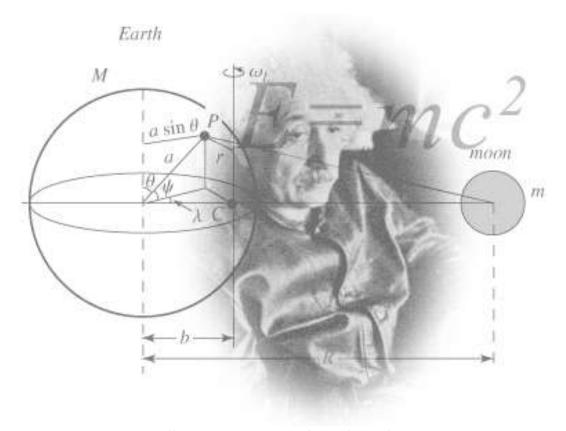


Figure 1 http://scienceworld.wolfram.com/physics/images/main-physics.gif


This pack contains a programme of activities and resources to prepare you to start an A level in Physics in September. It is aimed to be used after you complete your GCSE, throughout the remainder of the Summer term and over the Summer Holidays to ensure you are ready to start your course in September.



# **Book Recommendations**

Below is a selection of books that should appeal to a physicist – someone with an enquiring mind who wants to understand the universe around us. None of the selections are textbooks full of equation work (there will be plenty of time for that!) instead each provides insight to either an application of physics or a new area of study that you will be meeting at A Level for the first time.

1. Surely You're Joking Mr Feynman: Adventures of a Curious Character




**ISBN - 009917331X -** Richard Feynman was a Nobel Prize winning Physicist. In my opinion he epitomises what a Physicist is. By reading this books you will get insight into his life's work including the creation of the first atomic bomb and his bongo playing adventures and his work in the field of particle physics.

(Also available on Audio book).

https://www.waterstones.com/books/search/term/surely+youre+joking+mr+feynman++adventures+of +a+curious+character


2. Moondust: In Search of the Men Who Fell to Earth



**ISBN** – **1408802384** - One of the greatest scientific achievements of all time was putting mankind on the surface of the moon. Only 12 men made the trip to the surface, at the time of writing the book only 9 are still with us. The book does an excellent job of using the personal accounts of the 9 remaining astronauts and many others involved in the space program at looking at the whole space-race era, with hopefully a new era of space flight about to begin as we push on to put mankind on Mars in the next couple of decades.

https://www.waterstones.com/books/search/term/moondust++in+search+of+the+men+who+fell+to+earth

3. Quantum Theory Cannot Hurt You: Understanding the Mind-Blowing Building Blocks of the Universe




**ISBN - 057131502X -** Any Physics book by Marcus Chown is an excellent insight into some of the more exotic areas of Physics that require no prior knowledge. In your first year of A-Level study you will meet the quantum world for the first time. This book will fill you with interesting facts and handy analogies to whip out to impress your peers!

https://www.waterstones.com/book/quantum-theory-cannot-hurt-you/marcus-chown/9780571315024



### 4. A Short History of Nearly Everything



**ISBN – 0552997048** - A modern classic. Popular science writing at its best. A Short History of Nearly Everything Bill Bryson's quest to find out everything that has happened from the Big Bang to the rise of civilization - how we got from there, being nothing at all, to here, being us. Hopefully by reading it you will gain an awe-inspiring feeling of how everything in the universe is connected by some fundamental laws.

https://www.waterstones.com/books/search/term/a+short+history+of+nearly+everything

### 5. Thing Explainer: Complicated Stuff in Simple Words



**ISBN** – **1408802384** - This final recommendation is a bit of a wild-card – a book of illustrated cartoon diagrams that should appeal to the scientific side of everyone. Written by the creator of online comic XTCD (a great source of science humour) is a book of blueprints from everyday objects such as a biro to the Saturn V rocket and an atom bomb, each one meticulously explained BUT only with the most common 1000 words in the English Language. This would be an excellent coffee table book in the home of every scientist.

https://www.waterstones.com/book/thing-explainer/randall-munroe/9781473620919

# **Movie / Video Clip Recommendations**

Hopefully you'll get the opportunity to soak up some of the Sun's rays over the summer – synthesising some important Vitamin-D – but if you do get a few rainy days where you're stuck indoors here are some ideas for films to watch or clips to find online.

### **Science Fictions Films**

- 1. Moon (2009)
- 2. Gravity (2013)
- 3. Interstellar (2014)
- 4. The Imitation Game (2015)
- 5. The Prestige (2006)

### Online Clips / Series

1. Minute Physics – Variety of Physics questions explained simply (in felt tip) in a couple of minutes. Addictive viewing that will have you watching clip after clip – a particular favourite of mine is "Why is the Sky Dark at Night?"

https://www.youtube.com/user/minutephysics

2. Wonders of the Universe / Wonders of the Solar System – Both available of Netflix as of 17/4/16 – Brian Cox explains the Cosmos using some excellent analogies and wonderful imagery.



3. Shock and Awe, The Story of Electricity – A 3 part BBC documentary that is essential viewing if you want to see how our lives have been transformed by the ideas of a few great scientists a little over 100 years ago. The link below takes you to a stream of all three parts joined together but it is best watched in hourly instalments. Don't forget to boo when you see Edison. (alternatively watch any Horizon documentary – loads of choice on Netflix and the I-Player)

https://www.youtube.com/watch?v=Gtp51eZkwol

4. **NASA TV** – Online coverage of launches, missions, testing and the ISS. Plenty of clips and links to explore to find out more about applications of Physics in Space technology.

http://www.nasa.gov/multimedia/nasatv/

**5. The Fantastic Mr. Feynman** – I recommended the book earlier, I also cannot recommend this 1 hour documentary highly enough. See the life's work of the "great explainer", a fantastic mind that created mischief in all areas of modern Physics.

https://www.youtube.com/watch?v=LygleIxXTpw

# **Research activity**

To get the best grades in A Level Physics you will have to get good at completing independent research and making your own notes on difficult topics. Below are links to 5 websites that cover some interesting Physics topics.

Using the Cornell notes system: <a href="http://coe.jmu.edu/learningtoolbox/cornellnotes.html">http://coe.jmu.edu/learningtoolbox/cornellnotes.html</a> make 1 page of notes from each site covering a topic of your choice.

- a) http://home.cern/about
  - CERN encompasses the Large Hadron Collider (LHC) and is the largest collaborative science experiment ever undertaken. Find out about it here and make a page of suitable notes on the accelerator.
- b) <a href="http://joshworth.com/dev/pixelspace/pixelspace\_solarsystem.html">http://joshworth.com/dev/pixelspace/pixelspace\_solarsystem.html</a>
  The solar system is massive and its scale is hard to comprehend. Have a look at this award winning website and make a page of suitable notes.
- c) <a href="https://phet.colorado.edu/en/simulations/category/html">https://phet.colorado.edu/en/simulations/category/html</a>
  PhET create online Physics simulations when you can complete some simple experiments online.
  Open up the resistance of a wire html5 simulation. Conduct a simple experiment and make a one page summary of the experiment and your findings.



### d) <a href="http://climate.nasa.gov/">http://climate.nasa.gov/</a>

NASA's Jet Propulsion Laboratory has lots of information on Climate Change and Engineering Solutions to combat it. Have a look and make notes on an article of your choice.

e) <a href="http://www.livescience.com/46558-laws-of-motion.html">http://www.livescience.com/46558-laws-of-motion.html</a>

Newton's Laws of Motion are fundamental laws for the motion of all the object we can see around us.

Use this website and the suggested further reading links on the webpage to make your own 1 page of

notes on the topics.




Figure 2: http://coe.jmu.edu/learningtoolbox/images/noteb4.gif



# **Pre-Knowledge Topics**

Below are ten topics that are essential foundations for you study of A-Level Physics. Each topics has example questions and links where you can find our more information as you prepare for next year.

Symbols and Prefixes

Prefix	Symbol	Power of ten	
Nano	n	x 10 <sup>-9</sup>	
Micro	μ	x 10 <sup>-6</sup>	
Milli	m	x 10 <sup>-3</sup>	
Centi	С	x 10 <sup>-2</sup>	
Kilo	k	x 10 <sup>3</sup>	
Mega	M	x 10 <sup>6</sup>	
Giga	G	x 10 <sup>9</sup>	

At A level, unlike GCSE, you need to remember all symbols, units and prefixes. Below is a list of quantities you may have already come across and will be using during your A level course

Quantity	Symbol	Unit	
Velocity	V	ms <sup>-1</sup>	
Acceleration	a	ms <sup>-2</sup>	
Time	t	S	
Force	F	N	
Resistance	R	Ω	
Potential difference	V	V	
Current	I	А	
Energy	E or W	J	
Pressure	Р	Pa	
Momentum	р	kgms <sup>-1</sup>	
Power	Р	W	
Density	ρ	kgm <sup>-3</sup>	
Charge	Q	С	



### Solve the following:

- 1. How many metres in 2.4 km?
- 2. How many joules in 8.1 MJ?
- 3. Convert 326 GW into W.
- **4.** Convert 54600 mm into m.
- 5. How many grams in 240 kg?
- **6.** Convert 0.18 nm into m.

- **7.** Convert 632 nm into m. Express in standard form.
- **8.** Convert 1002 mV into V. Express in standard form.
- **9.** How many eV in 0.511 MeV? Express in standard form.
- **10.** How many m in 11 km? Express in standard form.

### **Standard Form**

At A level quantity will be written in standard form, and it is expected that your answers will be too.

This means answers should be written as ....x  $10^{9}$ . E.g. for an answer of 1200kg we would write  $1.2 \times 10^{3}$ kg. For more information visit: <a href="https://www.bbc.co.uk/education/guides/zc2hsbk/revision">www.bbc.co.uk/education/guides/zc2hsbk/revision</a>

- 1. Write 2530 in standard form.
- 2. Write 280 in standard form.
- **3.** Write 0.77 in standard form.
- **4.** Write 0.0091 in standard form.
- **5.** Write 1 872 000 in standard form.
- **6.** Write 12.2 in standard form.

- 7. Write  $2.4 \times 10^{2}$  as a normal number.
- **8.** Write  $3.505 \times 10^{1}$  as a normal number.
- **9.** Write  $8.31 \times 10^6$  as a normal number.
- **10.** Write  $6.002 \times 10^2$  as a normal number.
- **11.** Write  $1.5 \times 10^{-4}$  as a normal number.
- **12.** Write  $4.3 \times 10^3$  as a normal number.



## **Rearranging formulae**

This is something you will have done at GCSE and it is crucial you master it for success at A level. For a recap of GCSE watch the following links:

 $\underline{www.khanacademy.org/math/algebra/one-variable-linear-equations/old-school-equations/v/solving-for-a-\underline{variable}$ 

www.youtube.com/watch?v= WWgc3ABSj4

Rearrange the following:

- 1. E=m x g x h to find h
- 2.  $Q = I \times t$  to find I
- **3.**  $E = \frac{1}{2} \text{ m v}^2 \text{ to find m}$
- **4.**  $E = \frac{1}{2} \text{ m v}^2 \text{ to find v}$
- 5. v = u + at to find u

- 6. v = u + at to find a
- 7.  $v^2 = u^2 + 2as$  to find s
- **8.**  $v^2 = u^2 + 2as$  to find u



### **Significant figures**

At A level you will be expected to use an appropriate number of significant figures in your answers. The number of significant figures you should use is the same as the number of significant figures in the data you are given. You can never be more precise than the data you are given so if that is given to 3 significant your answer should be too. E.g. Distance = 8.24m, time = 1.23s therefore speed = 6.75m/s

The website below summarises the rules and how to round correctly.

http://www.purplemath.com/modules/rounding2.htm

Give the following to 3 significant figures:

**1.** 3.4527

**4.** 1.0247

**2.** 40.691

**5.** 59.972

**3.** 0.838991

Calculate the following to a suitable number of significant figures:

- **6.** 63.2/78.1
- **7.** 39+78+120
- **8.** (3.4+3.7+3.2)/3
- **9.** 0.0256 x 0.129
- **10.** 592.3/0.1772



### **Atomic Structure**

You will study nuclear decay in more detail at A level covering the topics of radioactivity and particle physics. In order to explain what happens you need to have a good understanding of the model of the atom. You need to know what the atom is made up of, relative charges and masses and how sub atomic particles are arranged.

The following video explains how the current model was discovered <a href="https://www.youtube.com/watch?v=wzALbzTdnc8">www.youtube.com/watch?v=wzALbzTdnc8</a>

Describe the model used for the structure of an atom including details of the individual particles that make up an atom and the relative charges and masses of these particles. You may wish to include a diagram and explain how this model was discovered by Rutherford



### **Recording Data**

Whilst carrying out a practical activity you need to write all your raw results into a table. Don't wait until the end, discard anomalies and then write it up in neat.

Tables should have column heading and units in this format quantity/unit e.g. length /mm

All results in a column should have the same precision and if you have repeated the experiment you should calculate a mean to the same precision as the data.

Below are link to practical handbooks so you can familiarise yourself with expectations.

http://filestore.aga.org.uk/resources/physics/AQA-7407-7408-PHBK.PDF

http://www.ocr.org.uk/Images/295483-practical-skills-handbook.pdf

http://www.ocr.org.uk/Images/295483-practical-skills-handbook.pdf

Below is a table of results from an experiment where a ball was rolled down a ramp of different lengths. A ruler and stop clock were used.

1) Identify the errors the student has made.

	Time				
Length/cm	Trial 1	Trial 2	Trial 3	Mean	
10	1.45	1.48	1.46	1.463	
22	2.78	2.72	2.74	2.747	
30	4.05	4.01	4.03	4.03	
41	5.46	5.47	5.46	5.463	
51	7.02	6.96	6.98	6.98	
65	8.24	9.68	8.24	8.72	
70	9.01	9.02	9.0	9.01	



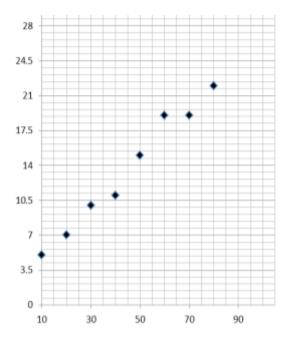
### **Graphs**

After a practical activity the next step is to draw a graph that will be useful to you. Drawing a graph is a skill you should be familiar with already but you need to be extremely vigilant at A level. Before you draw your graph to need to identify a suitable scale to draw taking the following into consideration:

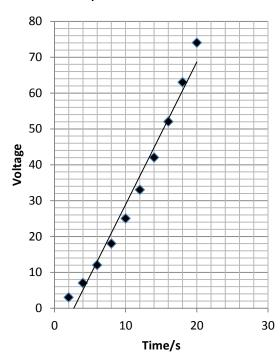
- the maximum and minimum values of each variable
- whether 0.0 should be included as a data point; graphs don't need to show the origin, a false origin can be used if your data doesn't start near zero.
- the plots should cover at least half of the grid supplied for the graph.
- the axes should use a sensible scale e.g. multiples of 1,2, 5 etc)

Identify how the following graphs could be improved





### Graph 2





### **Forces and Motion**

At GCSE you studied forces and motion and at A level you will explore this topic in more detail so it is essential you have a good understanding of the content covered at GCSE. You will be expected to describe, explain and carry calculations concerning the motion of objects. The websites below cover Newton's laws of motion and have links to these in action.

http://www.physicsclassroom.com/Physics-Tutorial/Newton-s-Laws

http://www.sciencechannel.com/games-and-interactives/newtons-laws-of-motion-interactive/

Sketch a velocity-time graph showing the journey of a skydiver after leaving the plane to reaching the ground.

Mark on terminal velocity.



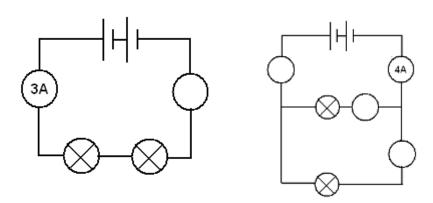
### **Electricity**

At A level you will learn more about how current and voltage behave in different circuits containing different components. You should be familiar with current and voltage rules in a series and parallel circuit as well as calculating the resistance of a device.

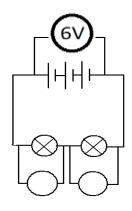
http://www.allaboutcircuits.com/textbook/direct-current/chpt-1/electric-circuits/

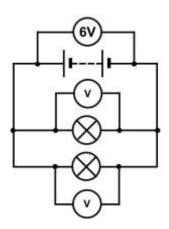
http://www.physicsclassroom.com/class/circuits

**1a)** Add the missing ammeter readings on the circuits below.



- **b)** Explain why the second circuit has more current flowing than the first.
- 2) Add the missing potential differences to the following circuits







### Waves

You have studied different types of waves and used the wave equation to calculate speed, frequency and wavelength. You will also have studied reflection and refraction.

Use the following links to review this topic.

http://www.bbc.co.uk/education/clips/zb7gkqt

https://www.khanacademy.org/science/physics/mechanical-waves-and-sound/mechanical-waves/v/introduction-to-waves

https://www.khanacademy.org/science/physics/mechanical-waves-and-sound/mechanical-waves/v/introduction-to-waves

- 1) Draw a diagram showing the refraction of a wave through a rectangular glass block. Explain why the ray of light takes this path.
- 2) Describe the difference between a longitudinal and transverse waves and give an example of each
- 3) Draw a wave and label the wavelength and amplitude

